# Section 1: Processes and Address Space

# June 26, 2019

# Contents

| 1 | Voc | abulary                                 | 2 |
|---|-----|---|---|
|   |     | emup Pointer and C Programming Practice |   |
| 3 |     | blems                                   | 3 |
|   | 3.1 | Hello World                             | 3 |
|   | 3.2 | Forks                                   | 3 |
|   | 3.3 | Stack Allocation                        | 4 |
|   | 3.4 | Heap Allocation                         | 4 |
|   |     | Slightly More Complex Heap Allocation   |   |

#### Vocabulary 1

• process - a process is an instance of a computer program that is being executed. It consists of an address space and one or more threads of control.

staclo heap

2

address space - The address space for a process is the set of memory addresses that it can use. The address space for each process is private and cannot be accessed by other processes unless it is shared.

> stack - The stack is the memory set aside as scratch space for a thread of execution. When a function is called, a block is reserved on the top of the stack for local variables and some bookkeeping data. When that function returns, the block becomes unused and can be used the next time a function is called. The stack is always reserved in a LIFO (last in first out) order; the most recently reserved block is always the next block to be freed.

heap - The heap is memory set aside for dynamic allocation. Unlike the stack, there's no enforced pattern to the allocation and deallocation of blocks from the heap; you can allocate a block at any free with free () time and free it at any time. Malloc, Callo C

• fork - A C function that calls the fork syscall that creates a new process by duplicating the calling process. The new process, referred to as the child, is an exact duplicate of the calling process (except for a few details, read more in the man page). Both the newly created process and the parent process return from the call to fork. On success, the PID of the child process is returned in the parent, and 0 is returned in the child. On failure, -1 is returned in the parent, no child process

int pid = fork(): pid>0 succeeded, pid=child processes

Narmur

Narmur Pointer and C Programming Practice Warmup

#### 2.1

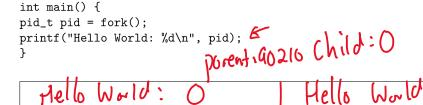
Write a function that places source inside of dest, starting at the offset position of dest. This is effectively swapping the tail-end of dest with the string contained in source (including the null terminator). Assume both are null-terminated and the programmer will never overflow dest. As a fun exercise to remember C tricks, try to see if you can shorten your code to as few lines as possible without using libraries or lines with multiple semicolons!

void replace(char \*dest, char \*source, int offset) dest t= Offset; while ( \* source != 10') \* dest = \* source; \* dest = \* source; While (\* (dest++)+ offset) = \* source ++)

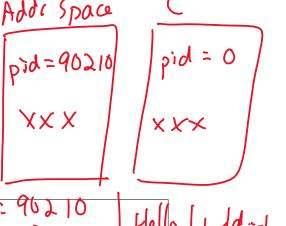
# 3 Problems

#### 3.1 Hello World

What can C print in the below code? Assume the child's PID is 90210 (Hint: There is more than one correct answer)



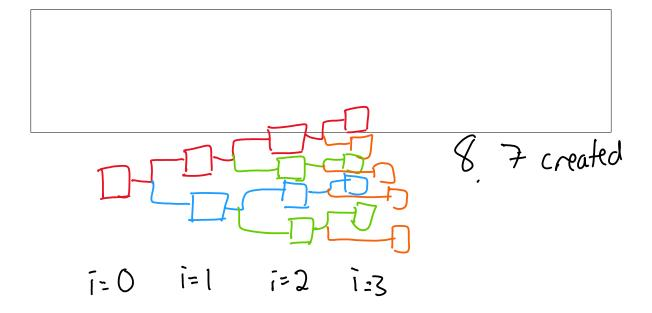
90210



#### 3.2 Forks

How many new processes are created in the below program assuming calls to fork succeeds?

```
int main(void)
{
  for (int i = 0; i < 3; i++) {
     pid_t pid = fork();
  }
}</pre>
```



What can C print?

}

## 3.3 Stack Allocation

int main(void)
{
 int stuff = 21;
 pid\_t pid = fork();
 printf("9 plus 10 equals %d\n", stuff);
 if (pid == 0)
 stuff = 19;

stuff=21 pid=?

Porent

stuff = 2+ 10 pid = 0

Child

9 plus 10 equals 21

plus 10 equals 21

# 3.4 Heap Allocation

What can C print?

int main(void)
{
 int\* stuff = malloc(sizeof(int)\*1);
 \*stuff = 21;
 pid\_t pid = fork();
 printf("9 plus 10 equals %d\n", \*stuff);
 if (pid == 0)
 \*stuff = 19
}

Same as above

### 3.5 Slightly More Complex Heap Allocation

```
What does C print in this case?
void printTenNumbers(int *arr)
{
    int i;
    printf("\n");
    for(i=0; i<10; i++) {
       printf("%d",arr[i]);
    exit(0);
}
int main()
    int *arr, i;
    arr = (int *) malloc (sizeof(int));
    arr[0] = 0;
    for(i=1; i<10; i++) {
        arr = (int *) realloc( arr, (i+1) * sizeof(int));
        arr[i] = i;
        if (i == 7) {
           pid_t pid = fork();
            if (pid == 0) {
                printTenNumbers(arr);
        }
    }
    printTenNumbers(arr);
}
```

```
Parent: 0-9
Child: 0-7 (possible segfault)
```